

CLARK WPL25 Lithium-Ion, Electric Hand Pallet Jack

FEATURES & BENEFITS

HYDRAULICS

Permanent magnet DC pump motor and chrome plated cylinder provide for smooth and efficient lifting.

ELECTRICAL

Water resistant connectors and shrouded wiring harness supply power reliably to components. System includes a key switch, emergency power disconnect and on-board dock for Easy Exchange Battery.

BRAKES

Electromechanical parking brake applies when handle is upright or lowered beyond the operating range.

CONTROLS

Travel, lift, and lower functions are located in the ergonomic operator handle. All operator controls are accessible without having to lift one's hand from the loop handle. The control head is designed to allow easy operation with either hand and includes an emergency reverse switch (belly button), dual butterfly travel controls, horn, battery discharge indicator, and manual lowering control for quick and efficient operation. The low mounted tiller arm offers excellent operator comfort and minimum steering effort.

LITHIUM-ION BATTERY

Revolutionary Light Weight Easy Exchange Battery delivers up to 3 hours of operation and can be fully charged within 2.5 hours. To enhance productivity, an extra battery may be purchased so that while one is charging the other can be in use.

FORKS 27" OAW x 45.25" OAL

Designed for use with standard 48" pallets and other common skids and containers. Forks can achieve a maximum elevation of over 7.5" and are shaped at the load wheel housings for pallet entry and exit without need for wearable rollers.

SERVICEABILITY

Removable covers and modular design of components provides for easy maintenance with simple hand tools. Two piece drive wheel reduces complexity of tire changes.



SPECIFICATIONS

CAPACITY

2500 lbs. at 24" Load Center

• EASY EXCHANGE LITHIUM ION BATTERY

24-volt 20AH rechargeable 110VAC plug-in external charger included separately

SPEED

24-volt **Curtis** DC transistor travel control with permanent magnet drive motor

TRAVEI

Variable from 0 mph to 2.8 mph empty Variable from 0 mph to 2.5 mph loaded

WEIGHT

288 lbs. with battery

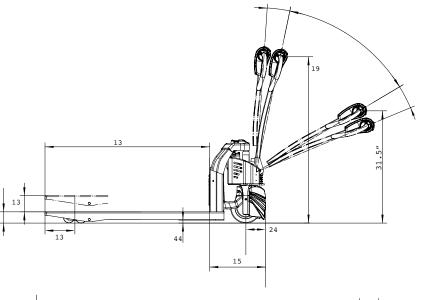
• TIRES / WHEELS

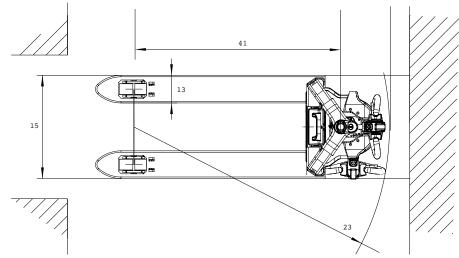
DRIV

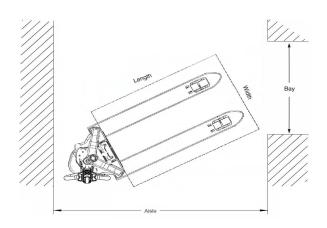
8.3" x 2.8" polyurethane

LOAD

2.4" x 3.1" polyurethane







Aisle dimensions listed above assume 4" between loads. Use the larger dimension; load width or load length. For ease of use and add 6" to 12" for operator clearance to the appropriate specifications listed above. Truck performance may vary due to application requirements' and changes in model design.

13	Fork	Lift height to top of fork	in(mm)	4.5 (114)
		Lowered height at heel/toe in(r		3.12 (79)
		Width	in(mm)	5.9 (150)
		Usable length in(n		45.25 (1,149)
		Tip of fork to load wheel	in(mm)	7.75 (197)
15	Overall Dimensions	Length to Fork Face in(mm)		15.25 (387)
		Overall Width	in(mm)	27 (686)
19	Handle Height	Ground to top of released loop handle	in(mm)	46 (1,168)
23	Turning Radius	in(mm)		55 (1,397)
24	Head Length	Front of frame to center of drive tire	in(mm)	6.5 (165)
41	Wheelbase	With forks lowered	in(mm)	46.5 (1,181)
44	Ground Clearance	Minimum without load	in(mm)	1.1 (28)

Aisle Guide

WPL25 Right Angle Stacking

	Load Length			
Load Width	36"	42"	48"	
36"	64"	64"	66"	
40"	64"	64"	66"	
48"	64"	64"	66"	

For ease of use add 6 to 12" to aisle dimension listed



CLARK Material Handling Company

North American Headquarters 700 Enterprise Drive • Lexington, KY 40510 866-252-5275 • www.clarkmhc.com



50-201-2070